Indonesian Visa Information

Student Exchange Program at BINUS UNIVERSITY Odd Semester 2017/2018 (Fall 2017)

PASSPORT

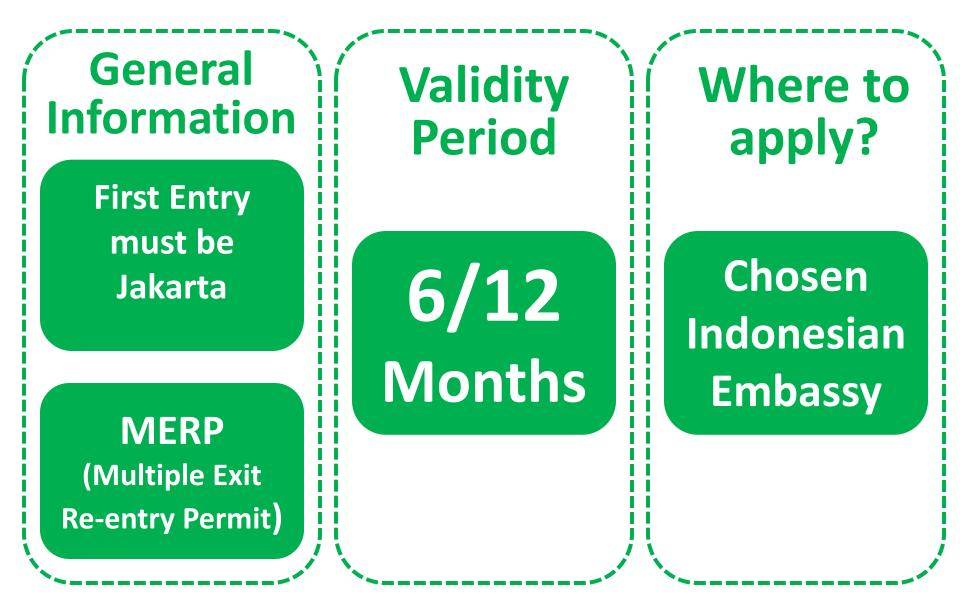
Type of Indonesian Visa for Student Exchange Program



NOTE

- starting 2017, ALL exchange students must hold a KITAS (Kartu Ijin Tinggal Terbatas – Limited Stay Permit Card) by applying VITAS
- In a case that students enter Indonesia with other visa type, they must convert to KITAS upon arrival OR go out from Indonesia (perhaps to nearby country) to apply the VITAS

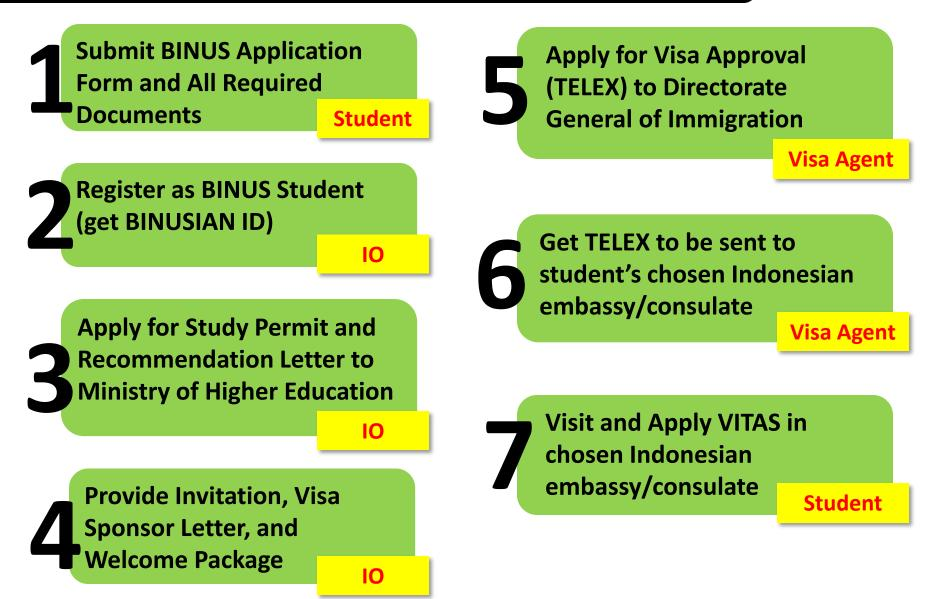
VITAS (limited stay permit visa – study purpose)



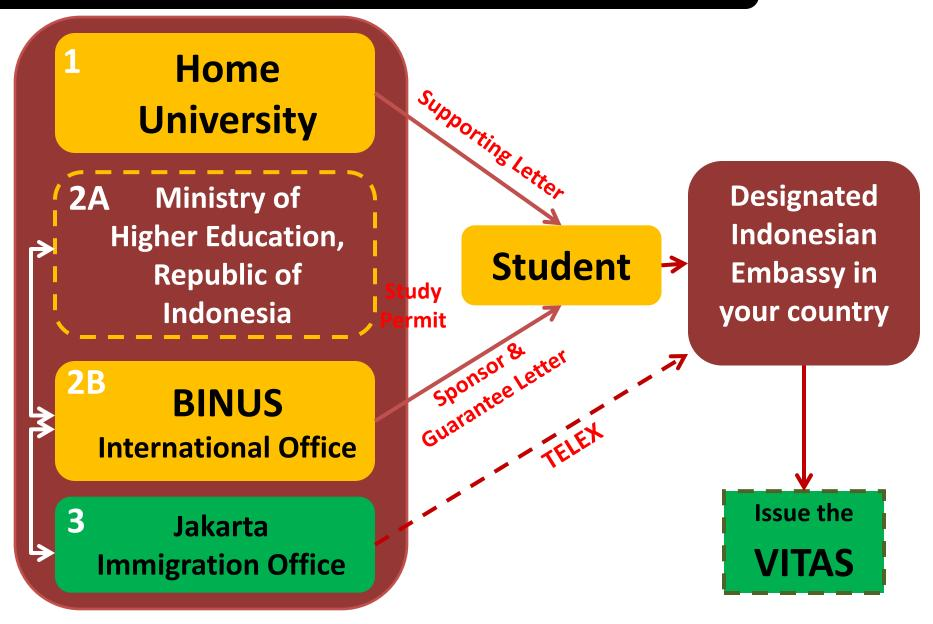
VITAS Application Required Documents

- Personal Data (as in the application form)
- **"Financial Statement" & "Non Political Involvement and Non Working Statement"** (as in the application form)
- Color Copy Passport (front page, valid at least 2 years from the application date)
 - Passport-size Photo
 - **Academic Transcript**
 - Health Statement (max. 3 months from the application date)

VISA (VITAS) Application Process



VISA (VITAS) Application Process



VITAS (the visa) – from Indonesian Embassy



VITAS – What to do next?



Arrival Report

Get your KITAS

Apply for EPO (Exit Permit Only) before leaving Indonesia permanently

MISCONDUCT

LATE ARRIVAL REPORT

Failure to report on time will be considered as an illegal stay.
If this happens, student needs to go through certain investigation process done in Jakarta immigration office

OVERSTAY

Overstay will be fined USD 30/day Need to report to immigration office

VITAS

KITAS (the card) – from Immigration Office



1 AN	Kementerian Hukum & HAM Republik Indonesia	
MIGRASI	Direktorat Jenderal Imigrasi	
	Kartu Ijin Tinggal Terbatas Elektronik (e-	-KITAS)
	NIORA ABC 1234567890 Full Name EMMA WATSON Nationality Date Of Birth Sex FRA 01-01-1990 F Permit Number ABC 1234567890 Date of Expiry 31-07-2017 Tanda tangan/signature	2

HOW MUCH YOU NEED TO PAY (VISA COST)

You have to pay **TWO TIMES** for Indonesian visa (VITAS):

1st Fee: Visa (VITAS) Application

to be paid when you apply for the visa, to Indonesian Embassy in your country (visa fee may be vary in different embassies, please check their website; approx. ±USD 60)

2nd Fee: TELEX + KITAS + EPO

to be paid in upon your arrival for the permit, to the visa agent in Indonesia (Jakarta)

- VITAS 6 months: IDR 4,300,000
- VITAS 12 months: IDR 5,500,000

VITAS/KITAS USAGE OVERVIEW



ADVANTAGES

DISADVANTAGES

The most appropriate visa for study purpose (legally)

Once approved, there is no need for extension during 6/12 months

Exit Re-entry permit to Indonesia available

Owning a KITAS allows you to pay local rate at several tourist destination

Travel within Indonesia without the need of bringing passport (KITAS can be used as valid identity card)

VITAS

The initial process must be done in Indonesia to get the study permit, recommendation letter & Visa Approval (TELEX)

Takes longer for initial process

Relatively more complicated hence must use and pay visa agent fee to do the process

Relatively more expensive since will need visa agent to start and complete visa process

VITAS

International Office BINUS UNIVERSITY Anggrek Campus – Room 331 (3rd floor) Jl. Kebon Jeruk Raya No. 27, Jakarta Barat, 11530 T. +62 21 534-5830 ext. 1322/1323/1324 E. io@binus.edu

> Consultation & Visiting Hours Monday to Friday

> > **1-5 PM**